An Introduction to Infinite Facade™





Infinite possibilities™

#### =

#### Infinite Facade

Infinite Facade<sup>™</sup> is a single-source building envelope solution, paving the way for design and build teams to take advantage of prefabrication for accelerated schedules, budget certainty while providing design and aesthetic flexibility.

Ensuring constructability and reducing risk, it meets or exceeds code requirements and utilizes structurally proven framing connections.

To meet the window and daylighting needs of the project, select from Infinite Facade 75, 85 or 100 for multiple glazing options. All configurations provide the benefits of prefabrication without compromising design.

#### KEY BENEFITS

Aesthetic flexibility, for both materials and finishes

Resilient and durable materials

Reduces the load on the structure

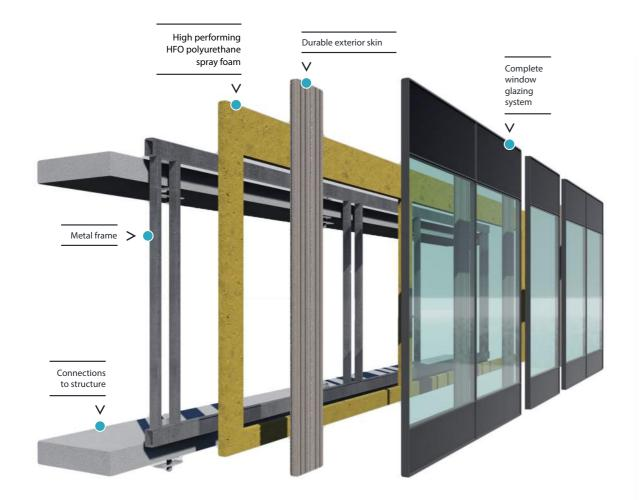
Integrates well with adjacent systems

Highly energy-efficient system with lower operating costs

Sustainable design, contains 20% less carbon than traditional concrete systems

Windows pre-installed in the factory

Single point of contact for the building envelope warranty



## Multiple Scopes Single Source Solution

## BENEFITS OF PREFABRICATION

**Reduces site impacts** 

Accelerates construction schedules

**Ensures constructability** 

Provides budget certainty

Factory quality

Reduces risk

Streamlined logistics and shipping processes



### **Finishes**

Our exterior finish options are limitless. In addition to the wide variety of colors and textures currently available in traditional precast, other materials can be cast into the exterior veneer – such as brick, terracotta, and stone.

The use of form liners also allows for an endless number of geometric patterns and reveals to be incorporated into the design.
























































100s more!

# Glazing elements

Choose from an array of stunning glazing elements to build the perfect facade. Our glazing systems have exceptional water and air penetration resistance.

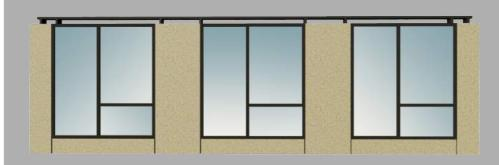
The panel and the window are designed as a single solution, creating an elegant but durable exterior.

Select from flush and recessed designs with spandrel, colored, and fritted glazing options to meet your project goals.



Infinite Facade 75 is our most cost-effective system, which utilizes punched window openings surrounded by your choice of opaque finishes.

Infinite Facade 75



Infinite Facade 85 allows punched openings to align with the top of the panel and minimizes the occurrence of horizontal joints. It allows for approximately 6" of increased vision from the interior, increasing the total window height.

Infinite Facade 85



Infinite Facade 100 eliminates sealant joints at the floor line and provides full height, continuous exterior glass, and can accommodate more translucent glass from the interior. This configuration can utilize the Infinite Facade 75 or 85 frame and connection configuration to maximize the extra vision from the interior.

**Infinite Facade** 





**Higher Ground Minneapolis** 

Minneapolis, MN





Eleven 33

Oak Park, IL







Denver, CO





4Marq

Minneapolis, MN



Radisson Blu Hotel

Bloomington, MN



# Meet us here.

Wells

1-800-658-7049

wellsconcrete.com



